

Fund Update

for the quarter ended 31 March 2024

This fund update was first made publicly available on 30 April 2024

What is the purpose of this update?

This document tells you how the AMP International Shares Fund No. 3 has performed and what fees were charged. The document will help you to compare the fund with other funds. AMP Wealth Management New Zealand Limited prepared this update in accordance with the Financial Markets Conduct Act 2013. This information is not audited and may be updated.


Description of this fund

This is a single sector fund with exposure to a diversified international equities portfolio. The fund aims to achieve long term capital growth through exposure to equities of companies listed on stock exchanges around the world. This fund is closed to new investors.

Total value of the fund	\$3,409,949
The date the fund started	9 August 2004

What are the risks of investing?

Risk indicator for the AMP International Shares Fund No. 3:



The risk indicator is rated from 1 (low) to 7 (high). The rating reflects how much the value of the fund's assets goes up and down. A higher risk generally means higher potential returns over time, but more ups and downs along the way.

 $To help you clarify your own attitude to risk, you can seek financial advice or work out your risk profile at {\it sorted.org.nz/tools/investor-profiler}.$

Note that even the lowest category does not mean a risk-free investment, and there are other risks that are not captured by this rating.

This risk indicator is not a guarantee of a fund's future performance. The risk indicator is based on the returns data for the past 5 years. While risk indicators are usually relatively stable, they do shift from time to time. The risk indicator will continue to be updated in future fund updates.

Specific risk

In addition to the general investment risks, you should be aware this fund is concentrated in a particular asset class and not diversified across multiple asset classes. At any given point, market conditions that cause one asset class to perform well may cause another asset class to perform poorly. This could result in negative or lower than expected returns compared to a fund which is diversified across multiple asset classes.

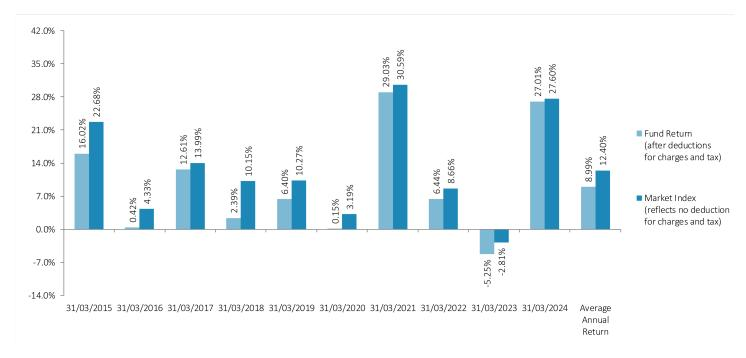
How has the fund performed?

	Average over past 5 years ^{1, 2}	Past year ²
Annual return (after deductions for charges and tax)	10.60%	27.01%
Annual return (after deductions for charges but before tax)	11.43%	27.82%
Market index annual return (reflects no deduction for charges and tax)	12.67%	27.60%

The market index annual return is based on the MSCI World ex Select Countries & GICS ex Select Securities Custom ESG Enhanced Focus 50% Hedged to NZD Index. Additional information about the market index is available on the offer register at

disclose-register.companiesoffice.govt.nz. Index disclaimers can be found on the AMP website at amp.co.nz/indexdisclaimers.

Annual return graph¹



This shows the return after fund charges and tax for each of the last 10 years ending 31 March. The last bar shows the average annual return for the last 10 years, up to 31 March 2024.

Important: This does not tell you how the fund will perform in the future.

Returns in this update are after tax at the highest prescribed investor rate (PIR) of tax for an individual New Zealand resident. Your tax may be lower.

What fees are investors charged?

Investors in the AMP International Shares Fund No. 3 are charged fund charges. In the year to 31 March 2023 these were:

	% of net asset value
Total fund charges (estimated) ³	1.13%
Which are made up of -	
Total management and administration charges (estimated)	1.13%
Including -	
Manager's basic fee (estimated) ⁴	0.91%
Other management and administration charges (estimated) ⁵	0.22%
Total performance-based fees	0.00%
Other charges	Dollar amount per investor or description of how charge is calculated
NII	

Investors may also be charged individual action fees for specific actions or decisions (for example, for withdrawing from or switching funds). See the 'fees and other charges' document on the entry relating to the offer of interests in the AMP Investment Trust maintained on the offer register (disclose-register.companiesoffice.govt.nz) for more information about those fees.

Small differences in fees and charges can have a big impact on your investment over the long term.

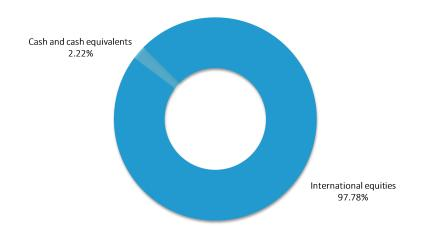
Example of how this applies to an investor

Craig had \$10,000 in the fund at the start of the year and did not make any further contributions. At the end of the year, Craig received a return after fund charges were deducted of \$2,701.00 (that is 27.01% of his initial \$10,000). Craig also paid \$0.00 in other charges. This gives Craig a total return after tax of \$2,701.00 for the year.

What does the fund invest in?

Actual investment mix⁶

This shows the types of assets that the fund invests in.



Target investment mix

This shows the mix of assets that the fund generally intends to invest in.

Asset Type	Allocation
Cash and cash equivalents	0.00%
New Zealand fixed interest	0.00%
International fixed interest	0.00%
Australasian equities	0.00%
International equities	100.00%
Listed property	0.00%
Unlisted property	0.00%
Commodities	0.00%
Other	0.00%

Top 10 investments⁶

	Name	Percentage of fund net assets	Asset Type	Country	Credit rating (if applicable)
1	Microsoft Corp	4.61%	International equities	United States	N/A
2	Apple Inc	3.89%	International equities	United States	N/A
3	NVIDIA Corp	3.45%	International equities	United States	N/A
4	Amazon.com Inc	2.62%	International equities	United States	N/A
5	ASB cash account	2.20%	Cash and cash equivalents	New Zealand	N/A
6	Alphabet Inc Class C	1.76%	International equities	United States	N/A
7	Meta Platforms Inc	1.60%	International equities	United States	N/A
8	Eli Lilly & Co	1.00%	International equities	United States	N/A
9	Broadcom Inc	0.92%	International equities	United States	N/A
10	JPMorgan Chase & Co	0.87%	International equities	United States	N/A
5 6 7 8	ASB cash account Alphabet Inc Class C Meta Platforms Inc Eli Lilly & Co Broadcom Inc	2.20% 1.76% 1.60% 1.00% 0.92%	Cash and cash equivalents International equities International equities International equities International equities	New Zealand United States United States United States United States	N/ N/ N/ N/

The top 10 investments make up 22.92% of the fund.

Currency hedging

The fund will (or will invest in underlying funds that will) hedge approximately 50% of foreign currency exposure back to New Zealand dollars.

Key personnel

This shows the directors and employees who have the most impact on the investment decisions of the fund.

Name	Current position	Time in current position	Other current position	Time in other current position
Jeffery Darren Ruscoe	Investment Committee	5 years and	Managing Director,	1 year and
	Member	0 months	AMP Wealth Management New Zealand	11 months
Mark David Ennis	Investment Committee	3 years and	Managing Director,	4 years and
	Member	8 months	AdviceFirst Limited	1 month
Katie Priscilla Breatnach	Investment Committee	1 year and	GM Legal & Governance,	1 year and
	Member	1 month	AMP Wealth Management New Zealand	4 months

Further information

You can also obtain this information, the PDS for the AMP Investment Trust, and some additional information from the offer register at disclose-register.companiesoffice.govt.nz.

Notes

- 1 From 12 July 2021, AMP Wealth Management New Zealand Limited (AMPWM) took over from AMP Capital Investors (New Zealand) Limited (AMP Capital), now known as Macquarie Asset Management (NZ) Limited (Macquarie), as the underlying fund manager for this fund. The fund performance in the table shows fund performance which relates to both AMPWM (with support from BlackRock Investment Management (Australia) Limited) and AMP Capital, now known as Macquarie.
- 2 The returns shown are based on the maximum administration fee.
- 3 The total fund charges are inclusive of any applicable GST.
- 4 The Manager's basic fee has been estimated using the maximum amount payable by an investor.
- 5 The other management and administration charges include estimates of underlying fund charges provided by underlying fund managers.
- 6 The actual investment mix and top ten investments have been calculated excluding cash and cash equivalents held for operational purposes.

Phone 0800 267 111

Email <u>investments@amp.co.nz</u>

Web amp.co.nz

Follow Us On



Want to know more?

 $For more information about the Scheme, please visit amp.co.nz/ampinvestment trust, contact us on 0800\ 267\ 111\ or talk to your\ Adviser today.$