

AMP Investment Trust
AMP Select Conservative Fund



Fund Update

for the quarter ended 31 March 2024

This fund update was first made publicly available on 30 April 2024

What is the purpose of this update?

This document tells you how the AMP Select Conservative Fund has performed and what fees were charged. The document will help you to compare the fund with other funds. AMP Wealth Management New Zealand Limited prepared this update in accordance with the Financial Markets Conduct Act 2013. This information is not audited and may be updated.

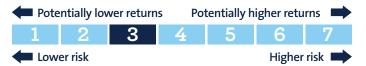
Description of this fund

The fund has a well-diversified portfolio that primarily invests in lower-risk income assets with a conservative allocation to growth assets. The fund aims to achieve modest to medium returns, in exchange there may be small movements up and down in the value of your investments. This fund is closed to new investors.

Total value of the fund	\$7,479,582	
The date the fund started	16 November 2004	

What are the risks of investing?

Risk indicator for the AMP Select Conservative Fund:



The risk indicator is rated from 1 (low) to 7 (high). The rating reflects how much the value of the fund's assets goes up and down. A higher risk generally means higher potential returns over time, but more ups and downs along the way.

To help you clarify your own attitude to risk, you can seek financial advice or work out your risk profile at **sorted.org.nz/tools/investor-profile**. Note that even the lowest category does not mean a risk-free investment, and there are other risks that are not captured by this rating.

This risk indicator is not a guarantee of a fund's future performance. The risk indicator is based on the returns data for the past 5 years. While risk indicators are usually relatively stable, they do shift from time to time. The risk indicator will continue to be updated in future fund updates. See the product disclosure statement (PDS) for more information about the risk associated with investing in this fund.

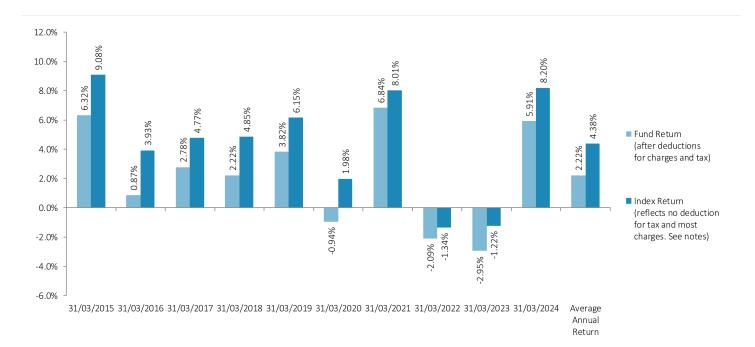
How has the fund performed?

	Average over past 5 years ^{1, 2, 3}	Past year ³
Annual return (after deductions for charges and tax)	1.27%	5.91%
Annual return (after deductions for charges but before tax)	1.24%	6.75%
Market index annual return (reflects no deduction for charges and tax)	3.04%	8.20%

The market index annual return is based on a composite index, calculated using the target investment mix weightings of the underlying market indices that the fund invests into. Some components of the composite indices for this fund have changed in the past quarter to align with the underlying fund. For details of the indices used to calculate the composite index, please see the Statement of Investment Policy and Objectives for your product. Additional information about the market index is available on the offer register at

disclose-register.companiesoffice.govt.nz. Index disclaimers can be found on the AMP website at amp.co.nz/indexdisclaimers.

Annual return graph^{1, 2}



This shows the return after fund charges and tax for each of the last 10 years ending 31 March. The last bar shows the average annual return for the last 10 years, up to 31 March 2024.

Important: This does not tell you how the fund will perform in the future.

Returns in this update are after tax at the highest prescribed investor rate (PIR) of tax for an individual New Zealand resident. Your tax may be lower.

What fees are investors charged?

Investors in the AMP Select Conservative Fund are charged fund charges. In the year to 31 March 2023 these were:

	% of net asset value
Total fund charges (estimated) ⁴	1.78%
Which are made up of -	
Total management and administration charges (estimated)	1.78%
Including -	
Manager's basic fee	1.57%
Other management and administration charges (estimated) ⁵	0.21%
Total performance-based fees	0.00%
Other charges	Dollar amount per investor or description of how charge is calculated

NIL

Investors may also be charged individual action fees for specific actions or decisions (for example, for withdrawing from or switching funds). See the 'fees and other charges' document on the entry relating to the offer of interests in the AMP Investment Trust maintained on the offer register (disclose-register.companiesoffice.govt.nz) for more information about those fees.

Small differences in fees and charges can have a big impact on your investment over the long term.

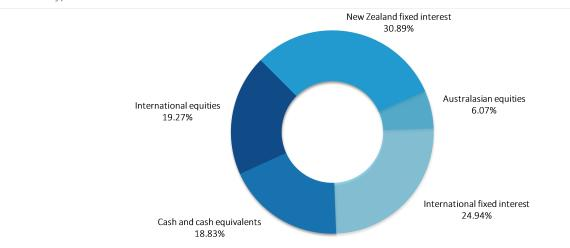
Example of how this applies to an investor

Craig had \$10,000 in the fund at the start of the year and did not make any further contributions. At the end of the year, Craig received a return after fund charges were deducted of \$591.00 (that is 5.91% of his initial \$10,000). Craig also paid \$0.00 in other charges. This gives Craig a total return after tax of \$591.00 for the year.

What does the fund invest in?

Actual investment mix⁶

This shows the types of assets that the fund invests in.



Target investment mix

This shows the mix of assets that the fund generally intends to invest in.

Allocation
19.00%
28.00%
25.00%
6.00%
19.00%
0.00%
0.00%
0.00%
3.00%

*Other includes direct infrastructure assets.

Top 10 investments⁶

	Name	Percentage of fund net assets	Asset Type	Country	Credit rating (if applicable)
1	New Zealand Government Bond - maturing 15 Apr 2027	2.21%	New Zealand fixed interest	New Zealand	Aaa
2	New Zealand Government Bond - maturing 20 Apr 2029	1.91%	New Zealand fixed interest	New Zealand	Aaa
3	New Zealand Government Bond - maturing 15 Apr 2025	1.88%	New Zealand fixed interest	New Zealand	Aaa
4	New Zealand Government Bond - maturing 14 Apr 2033	1.87%	New Zealand fixed interest	New Zealand	Aaa
5	New Zealand Government Bond - maturing 15 May 2024	1.71%	New Zealand fixed interest	New Zealand	Aaa
6	New Zealand Government Inflation Linked Bond - maturing 20 Sep 2035	1.70%	New Zealand fixed interest	New Zealand	Aaa
7	Bank of New Zealand - maturing 30 Apr 2024	1.42%	Cash and cash equivalents	New Zealand	P-1
8	New Zealand Government Bond - maturing 15 May 2031	1.41%	New Zealand fixed interest	New Zealand	Aaa
9	New Zealand Government Inflation Linked Bond - maturing 20 Sep 2030	1.23%	New Zealand fixed interest	New Zealand	Aaa
10	New Zealand Government Bond - maturing 15 May 2028	1.23%	New Zealand fixed interest	New Zealand	Aaa

The top 10 investments make up 16.57% of the fund.

Currency hedging

The fund will (or will invest in underlying funds that will) target:

- fully hedging foreign currency exposure from International fixed interest and Australasian equities;
- hedging foreign currency exposure from International equities Developed markets at 50% hedged to New Zealand dollars; and
- not hedging foreign currency exposure from International equities Emerging markets.
- a range of foreign currency hedging may be used at the discretion of the Manager Other Direct infrastructure.

Key personnel

This shows the directors and employees who have the most impact on the investment decisions of the fund.

Name	Current position	Time in current position	Other current position	Time in other current position
Jeffery Darren Ruscoe	Investment Committee	5 years and	Managing Director,	1 year and
	Member	0 months	AMP Wealth Management New Zealand	11 months
Mark David Ennis	Investment Committee	3 years and	Managing Director,	4 years and
	Member	8 months	AdviceFirst Limited	1 month
Katie Priscilla Breatnach	Investment Committee	1 year and	GM Legal & Governance,	1 year and
	Member	1 month	AMP Wealth Management New Zealand	4 months

Further information

You can also obtain this information, the PDS for the AMP Investment Trust, and some additional information from the offer register at **disclose-register.companiesoffice.govt.nz**.

Notes

- 1 From 12 July 2021, AMP Wealth Management New Zealand Limited (AMPWM) took over from AMP Capital Investors (New Zealand) Limited (AMP Capital), now known as Macquarie Asset Management (NZ) Limited (Macquarie), as the underlying fund manager for this fund. The fund performance in the table shows fund performance which relates to both AMPWM (with support from BlackRock Investment Management (Australia) Limited) and AMP Capital, now known as Macquarie.
- 2 For the "Average over past 5 years" period in the table and period ending 31/03/2022 in the graph, we have used a composite index to calculate market index returns. For periods in the graph prior to the period ending 31/03/2022, the market index returns have been calculated with reference to a composite index or appropriate market index. The composite index is calculated using the target investment mix weightings of the underlying market and peer group indices for the asset classes that the fund invested into. A composite index may be a less reliable indicator of performance than an appropriate market index. The return for the market index reflects no deduction for fund charges, trading expenses and tax, and the return for the peer group index reflects deductions for fund charges and trading expenses, but before tax.
- 3 The returns shown are based on the maximum administration fee.
- 4 The total fund charges are inclusive of any applicable GST.
- 5 The other management and administration charges include estimates of underlying fund charges provided by underlying fund managers.
- 6 The actual investment mix and top ten investments have been calculated excluding cash and cash equivalents held for operational purposes.

Phone Email Web 0800 267 111 investments@amp.co.nz amp.co.nz

Follow Us On

f in

Want to know more?

For more information about the Scheme, please visit amp.co.nz/ampinvestmenttrust, contact us on 0800 267 111 or talk to your Adviser today.