

New Zealand Retirement Trust

AMP Conservative Fund (Lifesteps)



Lifesteps age bracket - aged 65+ years

Investment Update

This investment update was first made publicly available on 3 May 2023

What is the purpose of this update?

This document tells you how the AMP Conservative Fund (Lifesteps) has performed and what fees were charged. The document will help you to compare the fund with other funds. AMP Wealth Management New Zealand Limited prepared this update in accordance with the Financial Markets Conduct Act 2013. This information is not audited and may be updated.


Description of this fund

The fund has a well-diversified portfolio that primarily invests in lower-risk income assets with a conservative allocation to growth assets. The fund aims to achieve modest to medium returns, in exchange there may be small movements up and down in the value of your investments.

| Total value of the fund | \$55,841,608 | |
|---------------------------------|---------------|--|
| Number of investors in the fund | 722 | |
| The date the fund started | 26 March 2004 | |

What are the risks of investing?

Risk indicator for the AMP Conservative Fund (Lifesteps):



The risk indicator is rated from 1 (low) to 7 (high). The rating reflects how much the value of the fund's assets goes up and down. A higher risk generally means higher potential returns over time, but more ups and downs along the way.

To help you clarify your own attitude to risk, you can seek financial advice or work out your risk profile at sorted.org.nz/tools/investor-profiler.

Note that even the lowest category does not mean a risk-free investment, and there are other risks that are not captured by this rating.

This risk indicator is not a guarantee of a fund's future performance. The risk indicator is based on the returns data for the past 5 years. While risk indicators are usually relatively stable, they do shift from time to time. The risk indicator will continue to be updated in future investment updates.

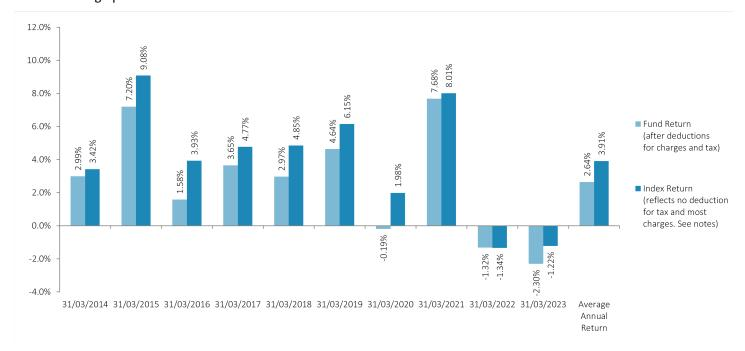
See the product disclosure statement (PDS) for more information about the risks associated with investing in this fund.

How has the fund performed?

| | Average over past 5 years ^{1, 2, 3} | Past year ³ |
|--|--|------------------------|
| Annual return (after deductions for charges and tax) | 1.63% | -2.30% |
| Annual return (after deductions for charges but before tax) | 1.88% | -2.70% |
| Market index annual return (reflects no deduction for charges and tax) | 2.65% | -1,22% |

The market index annual return is based on a composite index, calculated using the target investment mix weightings of the underlying market indices that the fund invests into. Additional information about the market index is available on the offer register at disclose-register.companiesoffice.govt.nz. Index disclaimers can be found on the AMP website at amp.co.nz/indexdisclaimers.

Annual return graph^{1, 2, 3}



This shows the return after fund charges and tax for each of the last 10 years ending 31 March. The last bar shows the average annual return for the last 10 years, up to 31 March 2023.

Important: This does not tell you how the fund will perform in the future.

Returns in this update are after tax at the highest prescribed investor rate (PIR) of tax for an individual New Zealand resident. Your tax may be lower.

What fees are investors charged?

Investors in the AMP Conservative Fund (Lifesteps) are charged fund charges. In the year to 30 June 2022 these were:

| | % of net asset value |
|---|---|
| Total fund charges (estimated) ⁴ | 0.77% |
| Which are made up of - | |
| Total management and administration charges (estimated) | 0.77% |
| Including - | |
| Manager's basic fee (estimated) ⁵ | 0.63% |
| Other management and administration charges (estimated) ^{5, 6} | 0.14% |
| Total performance-based fees | 0.00% |
| Other charges | Dollar amount per investor or description of how charge is calculated |
| Member fee ⁷ | \$107.52 |

Investors may also be charged individual action fees for specific actions or decisions (for example, for withdrawing from or switching funds). See the 'fees and other charges' document on the entry relating to the offer of interests in the New Zealand Retirement Trust maintained on the offer register (disclose-register.companiesoffice.govt.nz) for more information about those fees.

Small differences in fees and charges can have a big impact on your investment over the long term.

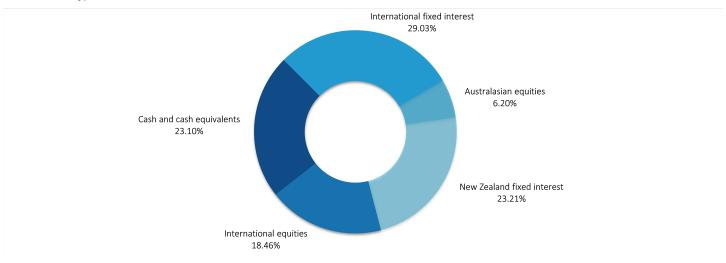
Example of how this applies to an investor

Craig had \$10,000 in the fund at the start of the year and did not make any further contributions. At the end of the year, Craig incurred a loss after fund charges were deducted of \$230.00 (that is -2.30% of his initial \$10,000). Craig also paid \$107.52 in other charges. This gives Craig a total loss after tax of \$337.52 for the year.

What does the fund invest in?

Actual investment mix⁸

This shows the types of assets that the fund invests in.



Target investment mix

This shows the mix of assets that the fund generally intends to invest in.

| Asset Type | Allocation |
|------------------------------|------------|
| Cash and cash equivalents | 24.00% |
| New Zealand fixed interest | 23.00% |
| International fixed interest | 29.00% |
| Australasian equities | 6.00% |
| International equities | 18.00% |
| Listed property | 0.00% |
| Unlisted property | 0.00% |
| Commodities | 0.00% |
| Other | 0.00% |

Top 10 investments⁸

| | Name | Percentage of fund net assets | Asset Type | Country | Credit rating (if applicable) |
|----|---|-------------------------------------|----------------------------|-------------|----------------------------------|
| 1 | New Zealand Government Bond - maturing 15 Apr 2027 | 2.44% | New Zealand fixed interest | New Zealand | Aaa |
| 2 | New Zealand Government Bond - maturing 15 Apr 2025 | 2.24% | New Zealand fixed interest | New Zealand | Aaa |
| 3 | New Zealand Government Bond - maturing 20 Apr 2029 | 2.15% | New Zealand fixed interest | New Zealand | Aaa |
| 4 | New Zealand Government Bond - maturing 15 May 2024 | 1.96% | New Zealand fixed interest | New Zealand | Aaa |
| 5 | Bank of New Zealand Call Account | 1.77% | Cash and cash equivalents | New Zealand | N/A |
| 6 | ASB Bank Ltd - maturing 22 May 2023 | 1.77% | Cash and cash equivalents | New Zealand | P-1 |
| 7 | New Zealand Government Inflation Linked Bond - maturing 20 Sep 2035 | 1.76% | New Zealand fixed interest | New Zealand | Aaa |
| 8 | Westpac Bank Advance | 1.54% | Cash and cash equivalents | New Zealand | N/A |
| 9 | New Zealand Government Bond - maturing 15 May 2031 | 1.50% | New Zealand fixed interest | New Zealand | Aaa |
| 10 | Westpac New Zealand - maturing 16 June 2023 | 1.48% | Cash and cash equivalents | New Zealand | P-1 |
| | | | | | |

The top 10 investments make up 18.61% of the fund.

Currency hedging

The fund will (or will invest in underlying funds that will) target:

- fully hedging foreign currency exposure from International fixed interest and Australasian equities;
- hedging foreign currency exposure from International equities Developed markets at 50% hedged to New Zealand dollars; and
- not hedging foreign currency exposure from International equities Emerging markets.

Key personnel

This shows the directors and employees who have the most impact on the investment decisions of the fund.

| Name | Current position | Time in current position | Other current position | Time in other current position |
|----------------------------|----------------------|--------------------------|-----------------------------------|--------------------------------|
| Jeffery Darren Ruscoe | Investment Committee | 4 years and | Managing Director, | 0 years and |
| | Member | 0 months | AMP Wealth Management New Zealand | 11 months |
| Mark David Ennis | Investment Committee | 2 years and | Managing Director, | 3 years and |
| | Member | 8 months | AdviceFirst Limited | 1 month |
| Katie Priscilla Bhreatnach | Investment Committee | 0 years and | GM Legal & Governance, | 0 years and |
| | Member | 1 month | AMP Wealth Management New Zealand | 4 months |

Further information

You can also obtain this information, the PDSs for the New Zealand Retirement Trust, and some additional information from the offer register at disclose-register.companiesoffice.govt.nz.

Notes

- From 12 July 2021, AMP Wealth Management New Zealand Limited (AMPWM) took over from AMP Capital Investors (New Zealand) Limited (AMP Capital), now known as Macquarie $Asset\ Management\ (NZ)\ Limited\ (Macquarie), as the \ underlying\ fund\ manager\ for this\ fund. The\ fund\ performance\ in\ the\ table\ shows\ fund\ performance\ which\ relates\ to\ both\ AMPWM$ (with support from BlackRock Investment Management (Australia) Limited) and AMP Capital, now known as Macquarie.
- For the "Average over past 5 years" period in the table and period ending 31/03/2022 in the graph, we have used a composite index to calculate market index returns. For periods in the graph prior to the period ending 31/03/2022, the market index returns have been calculated with reference to a composite index or appropriate market index. The composite index is calculated using the target investment mix weightings of the underlying market and peer group indices for the asset classes that the fund invested into. A composite index may be a less reliable indicator of performance than an appropriate market index. The return for the market index reflects no deduction for fund charges, trading expenses and tax, and the return for the peer group index reflects deductions for fund charges and trading expenses, but before tax.
- The returns include an estimated administration and service fee, which has been determined by using the average fee charged for the entire NZRT. Individual returns will depend on the administration and service fee applicable to the individual member. For more information relating to the administration and service fee applicable to you, please see the applicable PDS or the Member Booklet for your employer plan.
- The total fund charges are inclusive of any applicable GST.
- The management and administration charges are made up of the 'Manager's basic fee' (comprising the investment management fee and administration fee) and the 'other management and administration charges' (service fee and costs and expenses). Administration fees and service fees, while calculated by reference to investment balances, are not allocated to specific funds. As the actual amount of the fees charged to the fund can't be reported, estimates have been used. The estimated administration fee is 0.28% and the estimated service fee is 0.04%. The estimates represent the percentage of the fees deducted from the Scheme for the year over the average funds under management for the Scheme for the year. Fees payable by a member will depend on the section of the Scheme they are a member of (including whether they are a member of an employer plan) and whether any reduction of the fee amount has been agreed. Please see the NZRT - Fees and Other Charges document at amp.co.nz/amp/forms or on the Offer Register at disclose-register.companiesoffice.govt.nz, and your Member Booklet (if you are a member of an employer plan), to work out your fees.
- The other management and administration charges include estimates of underlying fund charges provided by underlying fund managers. The balance dates of the underlying fund(s) do not align with the balance date of the fund. To estimate the charges, AMP includes the underlying fund charges as at the relevant underlying fund(s) balance date, adjusted (where required) to reflect any material changes advised to AMP by the relevant underlying manager as having occurred during the intervening period.
- You may receive the benefit of reduced member fees. For details of any discounts, please speak with your adviser or see your Member Booklet (if you are a member through an employer please speak) and the properties of the propeplan). Members of the NZRT Personal Superannuation Section are not currently charged member fees. Therefore the impact of these fees on you could be less than that set out in the example
- The actual investment mix and top ten investments have been calculated excluding cash and cash equivalents held for operational purposes.

0800 800 267 Phone

Email workplaceadmin@amp.co.nz

Web amp.co.nz

Follow Us On f in y

Want to know more?

For more information about the Scheme, please visit amp.co.nz/NZRT, contact us on 0800 800 267 or talk to your Adviser today.