

AMP KiwiSaver Scheme

AMP Moderate Balanced Fund (Lifesteps)



Lifesteps age bracket - ages 48 to 56 years

Investment Update

This investment update was first made publicly available on 12 February 2024

What is the purpose of this update?

This document tells you how the AMP Moderate Balanced Fund (Lifesteps) has performed and what fees were charged. The document will help you to compare the fund with other funds. AMP Wealth Management New Zealand Limited prepared this update in accordance with the Financial Markets Conduct Act 2013. This information is not audited and may be updated.


Description of this fund

The fund has a well-diversified portfolio that has an allocation to growth assets that broadly equals the allocation to lower-risk income assets. The fund aims to achieve medium returns, in exchange there will be some movements up and down in the value of your investments.

Total value of the fund	\$540,868,456	
Number of investors in the fund	11372	
The date the fund started	1 October 2007	

What are the risks of investing?

Risk indicator for the AMP Moderate Balanced Fund (Lifesteps):



The risk indicator is rated from 1 (low) to 7 (high). The rating reflects how much the value of the fund's assets goes up and down. A higher risk generally means higher potential returns over time, but more ups and downs along the way.

To help you clarify your own attitude to risk, you can seek financial advice or work out your risk profile at sorted.org.nz/tools/investor-profiler.

Note that even the lowest category does not mean a risk-free investment, and there are other risks that are not captured by this rating.

This risk indicator is not a guarantee of a fund's future performance. The risk indicator is based on the returns data for the past 5 years. While risk indicators are usually relatively stable, they do shift from time to time. The risk indicator will continue to be updated in future investment updates.

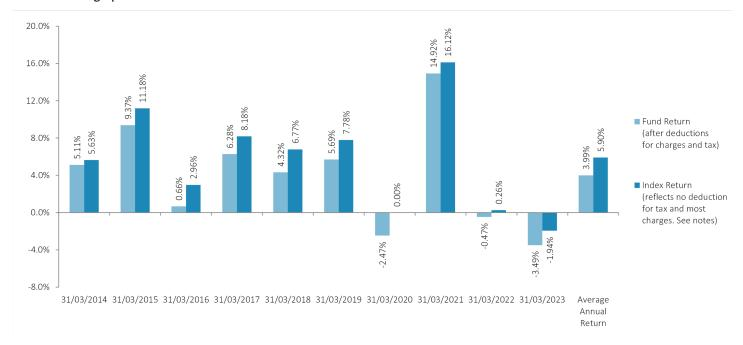
See the product disclosure statement (PDS) for more information about the risks associated with investing in this fund.

How has the fund performed?

	Average over past 5 years ^{1, 2}	Past year
Annual return (after deductions for charges and tax)	3.78%	9.14%
Annual return (after deductions for charges but before tax)	4.27%	10.64%
Market index annual return (reflects no deduction for charges and tax)	5.33%	11.75%

The market index annual return is based on a composite index, calculated using the target investment mix weightings of the underlying market indices that the fund invests into. Additional information about the market index is available on the offer register at disclose-register.companiesoffice.govt.nz. Index disclaimers can be found on the AMP website at amp.co.nz/indexdisclaimers.

Annual return graph^{1, 2}



This shows the return after fund charges and tax for each of the last 10 years ending 31 March. The last bar shows the average annual return for the last 10 years, up to 31 December 2023.

Important: This does not tell you how the fund will perform in the future.

Returns in this update are after tax at the highest prescribed investor rate (PIR) of tax for an individual New Zealand resident. Your tax may be lower.

What fees are investors charged?

Investors in the AMP Moderate Balanced Fund (Lifesteps) are charged fund charges. In the year to 31 March 2023 these were:

	% of net asset value
Total fund charges (estimated) ³	0.78%
Which are made up of -	
Total management and administration charges (estimated)	0.78%
Including -	
Manager's basic fee	0.69%
Other management and administration charges (estimated) ⁴	0.09%
Total performance-based fees	0.00%
Other charges	Dollar amount per investor or description of how charge is calculated
Member fee	\$23.40

Different member fees or fee rebates may apply to some members. Any different fees or rebates will be set out in the Member Booklet or supplement, if applicable, which you can request from your Adviser.

Investors may also be charged individual action fees for specific actions or decisions (for example, for withdrawing from or switching funds). See the 'fees and other charges' document on the entry relating to the offer of interests in the AMP KiwiSaver Scheme maintained on the offer register (disclose-register.companiesoffice.govt.nz) for more information about those fees.

Small differences in fees and charges can have a big impact on your investment over the long term.


Example of how this applies to an investor

Craig had \$10,000 in the fund at the start of the year and did not make any further contributions. At the end of the year, Craig received a return after fund charges were deducted of \$914.00 (that is 9.14% of his initial \$10,000). Craig also paid \$23.40 in other charges. This gives Craig a total return after tax of \$890.60 for the year.

What does the fund invest in?

Actual investment mix⁵

This shows the types of assets that the fund invests in.



Target investment mix

This shows the mix of assets that the fund generally intends to invest in.

Asset Type	Allocation
Cash and cash equivalents	13.50%
New Zealand fixed interest	18.00%
International fixed interest	22.00%
Australasian equities	10.50%
International equities	36.00%
Listed property	0.00%
Unlisted property	0.00%
Commodities	0.00%
Other	0.00%

Top 10 investments⁵

Name	Percentage of fund net assets	Asset Type	Country	Credit rating (if applicable)
Apple Inc	1.47%	International equities	United States	N/A
New Zealand Government Inflation Linked Bond - maturing 20 Sep 2035	1.43%	New Zealand fixed interest	New Zealand	Aaa
New Zealand Government Bond - maturing 15 Apr 2027	1.34%	New Zealand fixed interest	New Zealand	Aaa
Microsoft Corp	1.30%	International equities	United States	N/A
New Zealand Government Bond - maturing 20 Apr 2029	1.24%	New Zealand fixed interest	New Zealand	Aaa
New Zealand Government Bond - maturing 15 Apr 2025	1.20%	New Zealand fixed interest	New Zealand	Aaa
New Zealand Government Bond - maturing 14 Apr 2033	1.19%	New Zealand fixed interest	New Zealand	Aaa
BNP USD Account	1.17%	Cash and cash equivalents	United States	N/A
New Zealand Government Bond - maturing 15 May 2024	1.11%	New Zealand fixed interest	New Zealand	Aaa
Westpac New Zealand - maturing 6 Mar 2024	1.00%	Cash and cash equivalents	New Zealand	P-1
	Apple Inc New Zealand Government Inflation Linked Bond - maturing 20 Sep 2035 New Zealand Government Bond - maturing 15 Apr 2027 Microsoft Corp New Zealand Government Bond - maturing 20 Apr 2029 New Zealand Government Bond - maturing 15 Apr 2025 New Zealand Government Bond - maturing 14 Apr 2033 BNP USD Account New Zealand Government Bond - maturing 15 May 2024	Nameof fund net assetsApple Inc1.47%New Zealand Government Inflation Linked Bond - maturing 20 Sep 20351.43%New Zealand Government Bond - maturing 15 Apr 20271.34%Microsoft Corp1.30%New Zealand Government Bond - maturing 20 Apr 20291.24%New Zealand Government Bond - maturing 15 Apr 20251.20%New Zealand Government Bond - maturing 14 Apr 20331.19%BNP USD Account1.17%New Zealand Government Bond - maturing 15 May 20241.11%	Nameof fund net assetsAsset TypeApple Inc1.47%International equitiesNew Zealand Government Inflation Linked Bond - maturing 20 Sep 20351.43%New Zealand fixed interestNew Zealand Government Bond - maturing 15 Apr 20271.34%New Zealand fixed interestMicrosoft Corp1.30%International equitiesNew Zealand Government Bond - maturing 20 Apr 20291.24%New Zealand fixed interestNew Zealand Government Bond - maturing 15 Apr 20251.20%New Zealand fixed interestNew Zealand Government Bond - maturing 14 Apr 20331.19%New Zealand fixed interestBNP USD Account1.17%Cash and cash equivalentsNew Zealand Government Bond - maturing 15 May 20241.11%New Zealand fixed interest	Nameof fund net assetsAsset TypeCountryApple Inc1.47%International equitiesUnited StatesNew Zealand Government Inflation Linked Bond - maturing 20 Sep 20351.43%New Zealand fixed interestNew ZealandNew Zealand Government Bond - maturing 15 Apr 20271.34%New Zealand fixed interestNew ZealandMicrosoft Corp1.30%International equitiesUnited StatesNew Zealand Government Bond - maturing 20 Apr 20291.24%New Zealand fixed interestNew ZealandNew Zealand Government Bond - maturing 15 Apr 20251.20%New Zealand fixed interestNew ZealandNew Zealand Government Bond - maturing 14 Apr 20331.19%New Zealand fixed interestNew ZealandBNP USD Account1.17%Cash and cash equivalentsUnited StatesNew Zealand Government Bond - maturing 15 May 20241.11%New Zealand fixed interestNew Zealand

The top 10 investments make up 12.45% of the fund.

Currency hedging

The fund will (or will invest in underlying funds that will) target:

- fully hedging foreign currency exposure from International fixed interest and Australasian equities;
- hedging foreign currency exposure from International equities Developed markets at 50% hedged to New Zealand dollars; and
- not hedging foreign currency exposure from International equities Emerging markets.

Key personnel

This shows the directors and employees who have the most impact on the investment decisions of the fund.

Name	Current position	Time in current position	Other current position	Time in other current position
Jeffery Darren Ruscoe	Investment Committee	4 years and	Managing Director,	1 year and
	Member	9 months	AMP Wealth Management New Zealand	8 months
Mark David Ennis	Investment Committee	3 years and	Managing Director,	3 years and
	Member	5 months	AdviceFirst Limited	10 months
Katie Priscilla Breatnach	Investment Committee	0 years and	GM Legal & Governance,	1 year and
	Member	10 months	AMP Wealth Management New Zealand	1 month

Further information

You can also obtain this information, the PDS for the AMP KiwiSaver Scheme, and some additional information from the offer register at disclose-register.companiesoffice.govt.nz.

Notes

- From 12 July 2021, AMP Wealth Management New Zealand Limited (AMPWM) took over from AMP Capital Investors (New Zealand) Limited (AMP Capital), now known as Macquarie $Asset\ Management\ (NZ)\ Limited\ (Macquarie), as\ the\ underlying\ fund\ manager\ for\ this\ fund. The\ fund\ performance\ in\ the\ table\ shows\ fund\ performance\ which\ relates\ to\ both\ AMPWM$ (with support from BlackRock Investment Management (Australia) Limited) and AMP Capital, now known as Macquarie.
- For the "Average over past 5 years" period in the table and period ending 31/03/2022 in the graph, we have used a composite index to calculate market index returns. For periods in the graph prior to the period ending 31/03/2022, the market index returns have been calculated with reference to a composite index or appropriate market index. The composite index is calculated using the target investment mix weightings of the underlying market and peer group indices for the asset classes that the fund invested into. A composite index may be a less reliable indicator of performance than an appropriate market index. The return for the market index reflects no deduction for fund charges, trading expenses and tax, and the return for the peer group index reflects deductions for fund charges and trading expenses, but before tax.
- The total fund charges are inclusive of any applicable GST.
- The other management and administration charges include estimates of underlying fund charges provided by underlying fund managers.
- The actual investment mix and top ten investments have been calculated excluding cash and cash equivalents held for operational purposes.

Phone 0800 267 5494 **Email** kiwisaver@amp.co.nz Web amp.co.nz

Follow Us On

flin

Want to know more?

For more information about the Scheme, please visit amp.co.nz/kiwisaver, contact us on 0800 AMP KIWI (0800 267 5494) or talk to your Adviser today.