



# Fund Update

This fund update was first made publicly available on 3 May 2023

## What is the purpose of this update?

This document gives you information about the Milford Aggressive Fund, including its target investment mix and what fees are charged. The document will help you to compare the fund with other funds. AMP Wealth Management New Zealand Limited prepared this update in accordance with the Financial Markets Conduct Act 2013. This information is not audited and may be updated.

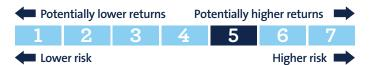
## Description of this fund

To provide a portfolio that primarily invests in international equities, with a moderate allocation to Australasian equities. The fund's objective is to maximise capital growth after fees (but before tax, cost and expenses), over the minimum recommended investment timeframe of ten years.

| Total value of the fund         | \$17,812,474     |  |
|---------------------------------|------------------|--|
| Number of investors in the fund | 725              |  |
| The date the fund started       | 23 February 2022 |  |

## What are the risks of investing?

Risk indicator for the Milford Aggressive Fund<sup>1</sup>:



The risk indicator is rated from 1 (low) to 7 (high). The rating reflects how much the value of the fund's assets goes up and down. A higher risk generally means higher potential returns over time, but more ups and downs along the way.

To help you clarify your own attitude to risk, you can seek financial advice or work out your risk profile at sorted.org.nz/tools/investor-profiler.

Note that even the lowest category does not mean a risk-free investment, and there are other risks that are not captured by this rating.

This risk indicator is not a guarantee of a fund's future performance. The risk indicator is based on the returns data for the past 5 years. While risk indicators are usually relatively stable, they do shift from time to time. The risk indicator will continue to be updated in future fund updates.

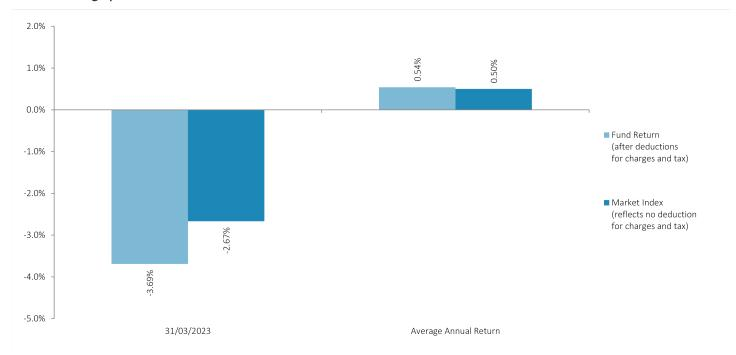
See the product disclosure statement (PDS) for more information about the risks associated with investing in this fund.

#### How has the fund performed?

|  | Past year |
|--|-----------|
| Annual return (after deductions for charges and tax)                   | -3.69%    |
| Annual return (after deductions for charges but before tax)            | -3.41%    |
| Market index annual return (reflects no deduction for charges and tax) | -2.67%    |

The market index annual return is based on a composite index, calculated using the target investment mix weightings of the underlying market indices that the fund invests into. Additional information about the market index is available on the offer register at disclose-register.companiesoffice.govt.nz. Index disclaimers can be found on the AMP website at amp.co.nz/indexdisclaimers.

#### Annual return graph



This shows the return after fund charges and tax for each year ending 31 March since the fund started. The last bar shows the average annual return since the fund started, up to 31 March 2023.

**Important:** This does not tell you how the fund will perform in the future.

Returns in this update are after tax at the highest prescribed investor rate (PIR) of tax for an individual New Zealand resident. Your tax may be lower.

### What fees are investors charged?

Investors in the Milford Aggressive Fund are charged fund charges. Our estimate of the fund charges as at 31 March 2023 are:

|   | % of net asset value  |
|---|---|
| Total fund charges (estimated) <sup>2, 3</sup>                                | 1.50%   |
| Which are made up of -  |   |
| $\textbf{Total management and administration charges} \ (\text{estimated})^3$ | 1.50%   |
| Including -   |   |
| Manager's basic fee (estimated) <sup>4</sup>                                  | 1.46%   |
| Other management and administration charges (estimated) <sup>5</sup>          | 0.04%   |
| Total performance-based fees  | 0.00%   |
| Other charges   | Dollar amount per investor or description of how charge is calculated |
| Member fee  | \$23.40   |

Different member fees or fee rebates may apply to some members. Any different fees or rebates will be set out in the Member Booklet or supplement, if applicable, which you can request from your Adviser.

Investors may also be charged individual action fees for specific actions or decisions (for example, for withdrawing from or switching funds). See the 'fees and other charges' document on the entry relating to the offer of interests in the AMP KiwiSaver Scheme maintained on the offer register (disclose-register.companiesoffice.govt.nz) for more information about those fees.

Small differences in fees and charges can have a big impact on your investment over the long term.

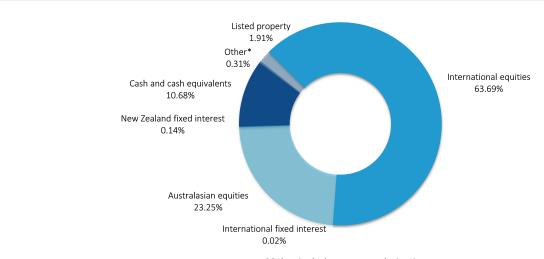
## Example of how this applies to an investor

Craig had \$10,000 in the fund at the start of the year and did not make any further contributions. At the end of the year, Craig incurred a loss after fund charges were deducted of \$369.00 (that is -3.69% of his initial \$10,000). Craig also paid \$0.00 in other charges. This gives Craig a total loss after tax of \$369.00 for the year.

## What does the fund invest in?

# Actual investment mix<sup>6</sup>

This shows the types of assets that the fund invests in.



\*Other includes currency derivatives

## **Target investment mix**

This shows the mix of assets that the fund generally intends to invest in.

| Asset Type                   | Allocation |
|------------------------------|------------|
| Cash and cash equivalents    | 5.00%      |
| New Zealand fixed interest   | 0.00%      |
| International fixed interest | 0.00%      |
| Australasian equities        | 25.00%     |
| International equities       | 70.00%     |
| Listed property              | 0.00%      |
| Unlisted property            | 0.00%      |
| Commodities                  | 0.00%      |
| Other                        | 0.00%      |

# Top 10 investments<sup>6</sup>

|    | Name                    | Percentage<br>of fund<br>net assets | Asset Type                     | Country     | Credit rating<br>(if applicable) |
|----|-------------------------|-------------------------------------|--------------------------------|-------------|----------------------------------|
| 1  | Milford Aggressive Fund | 100.00%                             | Interest in a diversified fund | New Zealand | N/A                              |
| 2  | -                       | -                                   | -                              | -           | -                                |
| 3  | -                       | -                                   | -                              | -           | -                                |
| 4  | -                       | -                                   | -                              | -           | -                                |
| 5  | -                       | -                                   | -                              | -           | -                                |
| 6  | -                       | -                                   | -                              | -           | -                                |
| 7  | -                       | -                                   | -                              | -           | -                                |
| 8  | -                       | -                                   | -                              | -           | -                                |
| 9  | -                       | -                                   | -                              | -           | -                                |
| 10 | -                       | -                                   | -                              | -           | -                                |

The top 10 investments make up 100.00% of the fund.

#### Currency hedging

The Fund may have foreign currency exposure of between -10% and 70% back to New Zealand dollars.

## Key personnel

This shows the directors and employees who have the most impact on the investment decisions of the fund.

| Name                       | Current<br>position  | Time in current position | Other current position            | Time in other current position |
|----------------------------|----------------------|--------------------------|-----------------------------------|--------------------------------|
| Jeffery Darren Ruscoe      | Investment Committee | 4 years and              | Managing Director,                | 0 years and                    |
|                            | Member               | 0 months                 | AMP Wealth Management New Zealand | 11 months                      |
| Mark David Ennis           | Investment Committee | 2 years and              | Managing Director,                | 3 years and                    |
|                            | Member               | 8 months                 | AdviceFirst Limited               | 1 month                        |
| Katie Priscilla Bhreatnach | Investment Committee | 0 years and              | GM Legal & Governance,            | 0 years and                    |
|                            | Member               | 1 month                  | AMP Wealth Management New Zealand | 4 months                       |

#### **Further information**

You can also obtain this information, the PDS for the AMP KiwiSaver Scheme, and some additional information from the offer register at disclose-register.companiesoffice.govt.nz. The information in this fund update forms part of the PDS for the AMP KiwiSaver Scheme.

#### **Notes**

- As the fund started on 23 February 2022, actual returns for the last five years are not available. To calculate the risk indicator for the five year period up to the date of this fund update, a combination of market index returns, underlying fund returns and actual returns have been used where relevant. We consider this to be the most appropriate way to calculate the risk indicator, but as a result of this calculation, the risk indicator may provide a less reliable indicator of the potential future volatility of the fund than it would if actual returns for the last five years were able to be used.
- The total fund charges are inclusive of any applicable GST.
- As the fund started on 23 February 2022, historical fee information prior to that date is not available. The total fund charges shown include our best estimates of the amount of costs and expenses that will be charged to the fund. These have been estimated as a percentage of the fund's net asset value and include both expenses expected to be incurred by the fund and fees (and costs) expected to be charged by the managers of the underlying funds in which the fund invests. These include fees for audit, printing and distribution, regulatory compliance, IT costs, administration manager charges, performance fees charged by unrelated underlying funds and other professional services fees. These fees have been determined using estimates provided by the underlying fund managers, our experience with the Scheme and a presumption that total fund charges will increase over the Scheme's next accounting period to 31 March 2023 as a result of increased regulatory costs and administration manager charges.
- The Manager's basic fee has been estimated to include a portion of administration fee estimates which was accounted until period 31 March 2022.
- The other management and administration charges include estimates of underlying fund charges provided by underlying fund managers.
- The actual investment mix and top ten investments have been calculated excluding cash and cash equivalents held for operational purposes.

Phone 0800 267 5494 **Email** kiwisaver@amp.co.nz Web amp.co.nz

Follow Us On f in y

Want to know more?

For more information about the Scheme, please visit amp.co.nz/kiwisaver, contact us on 0800 AMP KIWI (0800 267 5494) or talk to your Adviser today.