



Fund Update

This fund update was first made publicly available on 30 April 2024

What is the purpose of this update?

This document tells you how the SuperLife Balanced Fund has performed and what fees were charged. The document will help you to compare the fund with other funds. AMP Wealth Management New Zealand Limited prepared this update in accordance with the Financial Markets Conduct Act 2013. This information is not audited and may be updated.


Description of this fund

The fund's returns are generally expected to be higher than the SuperLife Moderate Fund but lower than the SuperLife Growth Fund. The fund aims to provide moderate to high total returns allowing for moderate to high movements in value up and down.

Total value of the fund	\$37,226,549	
Number of investors in the fund	1409	
The date the fund started	28 July 2016	

What are the risks of investing?

Risk indicator for the SuperLife Balanced Fund:



The risk indicator is rated from 1 (low) to 7 (high). The rating reflects how much the value of the fund's assets goes up and down. A higher risk generally means higher potential returns over time, but more ups and downs along the way.

To help you clarify your own attitude to risk, you can seek financial advice or work out your risk profile at sorted.org.nz/tools/investor-profiler.

Note that even the lowest category does not mean a risk-free investment, and there are other risks that are not captured by this rating.

This risk indicator is not a guarantee of a fund's future performance. The risk indicator is based on the returns data for the past 5 years. While risk indicators are usually relatively stable, they do shift from time to time. The risk indicator will continue to be updated in future fund updates.

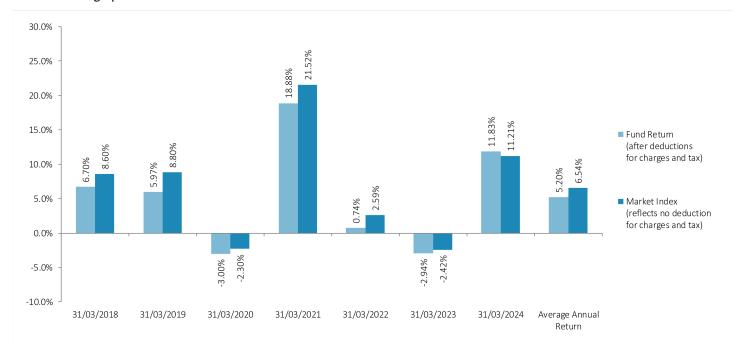
See the product disclosure statement (PDS) for more information about the risks associated with investing in this fund.

How has the fund performed?

	Average over past 5 years ¹	Past year
Annual return (after deductions for charges and tax)	4.75%	11.83%
Annual return (after deductions for charges but before tax)	5.04%	12.22%
Market index annual return (reflects no deduction for charges and tax)	5.74%	11.21%

The market index annual return is based on a composite index, calculated using the target investment mix weightings of the underlying market indices that the fund invests into. Additional information about the market index is available on the offer register at disclose-register.companiesoffice.govt.nz. Index disclaimers can be found on the AMP website at amp.co.nz/indexdisclaimers.

Annual return graph¹



This shows the return after fund charges and tax for each year ending 31 March since the fund started. The last bar shows the average annual return since the fund started, up to 31 March 2024.

Important: This does not tell you how the fund will perform in the future.

Returns in this update are after tax at the highest prescribed investor rate (PIR) of tax for an individual New Zealand resident. Your tax may

What fees are investors charged?

Investors in the SuperLife Balanced Fund are charged fund charges. In the year to 31 March 2023 these were:

	% of net asset value
Total fund charges (estimated) ²	1.06%
Which are made up of -	
Total management and administration charges (estimated)	1.06%
Including -	
Manager's basic fee	0.98%
Other management and administration charges (estimated) ³	0.08%
Total performance-based fees	0.00%
Other charges	Dollar amount per investor or description of how charge is calculated
Member fee	\$23.40

Different member fees or fee rebates may apply to some members. Any different fees or rebates will be set out in the Member Booklet or supplement, if applicable, which you can request from your Adviser.

Investors may also be charged individual action fees for specific actions or decisions (for example, for withdrawing from or switching funds). See the 'fees and other charges' document on the entry relating to the offer of interests in the AMP KiwiSaver Scheme maintained on the offer register (disclose-register.companiesoffice.govt.nz) for more information about those fees.

Small differences in fees and charges can have a big impact on your investment over the long term.

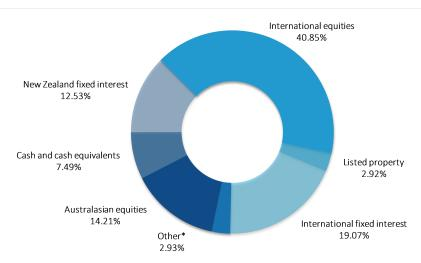
Example of how this applies to an investor

Craig had \$10,000 in the fund at the start of the year and did not make any further contributions. At the end of the year, Craig received a return after fund charges were deducted of \$1,183.00 (that is 11.83% of his initial \$10,000). Craig also paid \$23.40 in other charges. This gives Craig a total return after tax of \$1,159.60 for the year.

What does the fund invest in?

Actual investment mix⁴

This shows the types of assets that the fund invests in.



*Other consists of listed infrastructure assets.

Target investment mix

This shows the mix of assets that the fund generally intends to invest in.

Asset Type	Allocation
Cash and cash equivalents	3.00%
New Zealand fixed interest	19.00%
International fixed interest	18.00%
Australasian equities	25.00%
International equities	29.00%
Listed property	2.50%
Unlisted property	0.00%
Commodities	0.00%
Other**	3.50%

^{**}Other consists of listed infrastructure assets.

Top 10 investments⁴

	Name	Percentage of fund net assets	Asset Type	Country	Credit rating (if applicable)
1	SuperLife Balanced Fund	100.00%	Interest in a diversified fund	New Zealand	N/A
2	-	-	-	-	-
3	-	-	-	-	-
4	-	-	-	-	-
5	-	-	-	-	-
6	-	-	-	-	-
7	-	-	-	-	-
8	-	-	-	-	-
9	-	-	-	-	-
10	-	-	-	-	-

The top 10 investments make up 100.00% of the fund.

Currency hedging

The fund will (or will invest in underlying funds that will) actively manage currency hedging around the following target levels:

- a fully hedged foreign currency exposure arising from global bonds (including Government, Inflation-linked and corporate), listed property and Other category;
- a 50% hedge of foreign currency exposure arising from Australasian equities (only applies to Australian equities) and International equities (excluding emerging markets); and
- no hedge on the foreign currency exposure arising from commodities.

Key personnel

This shows the directors and employees who have the most impact on the investment decisions of the fund.

Name	Current position	Time in current position	Other current position	Time in other current position
Jeffery Darren Ruscoe	Investment Committee	5 years and	Managing Director,	1 year and
	Member	0 months	AMP Wealth Management New Zealand	11 months
Mark David Ennis	Investment Committee	3 years and	Managing Director,	4 years and
	Member	8 months	AdviceFirst Limited	1 month
Katie Priscilla Breatnach	Investment Committee	1 year and	GM Legal & Governance,	1 year and
	Member	1 month	AMP Wealth Management New Zealand	4 months

Further information

You can also obtain this information, the PDS for the AMP KiwiSaver Scheme, and some additional information from the offer register at disclose-register.companiesoffice.govt.nz. The information in this fund update forms part of the PDS for the AMP KiwiSaver Scheme.

Notes

- From 11 February 2022, Smartshares Limited (Smartshares) replaced ASB Group Investments Limited (ASB) as the underlying fund manager for this fund. From 28 August 2023, Smartshares replaced ASB as the investment manager of this fund and the transition from ASB to Smartshares is now complete. The fund performance in the table therefore shows fund performance which relates to both Smartshares and ASB.
- The total fund charges are inclusive of any applicable GST.
- The other management and administration charges include estimates of underlying fund charges provided by underlying fund managers.
- The actual investment mix and top ten investments have been calculated excluding cash and cash equivalents held for operational purposes.

Phone 0800 267 5494 **Email** kiwisaver@amp.co.nz Web amp.co.nz

Follow Us On fin

Want to know more?

For more information about the Scheme, please visit amp.co.nz/kiwisaver, contact us on 0800 AMP KIWI (0800 267 5494) or talk to your Adviser today.